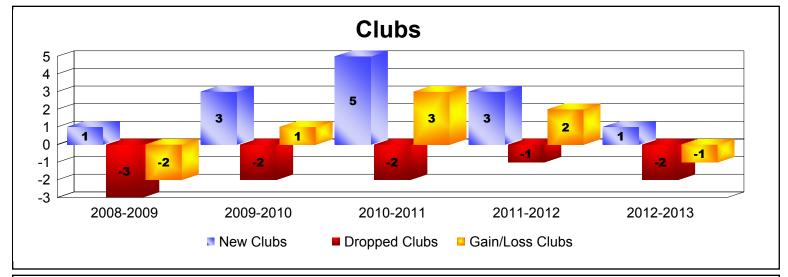
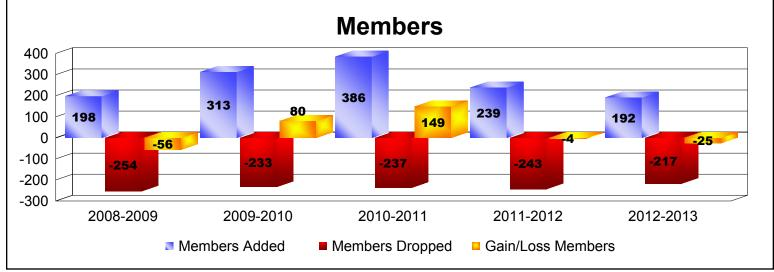
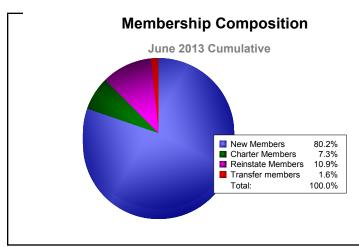
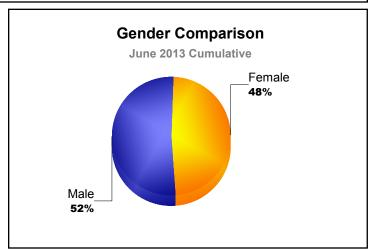
District H 3 As of June 2013 Cumulative

Year	New Clubs	Dropped Clubs	Gain/ Loss Clubs	New Members	Charter Members	Reinstate Members	Transfer Members	Total Member Added	Total Members Dropped	Gain/ Loss Members
2008-2009	1	-3	-2	111	26	43	18	198	-254	-56
2009-2010	3	-2	1	212	76	22	3	313	-233	80
2010-2011	5	-2	3	222	119	33	12	386	-237	149
2011-2012	3	-1	2	117	76	32	14	239	-243	-4
2012-2013	1	-2	-1	154	14	21	3	192	-217	-25
Average	3	-2	1	163	62	30	10	266	-237	29









MBR0065 Page 1 of 1 9/12/2013 11:21:43AM